

# **SUMMER 2023**

www.basgfx.com

Copyright 2023. All Rights Reserved.

| PG1      | COVER                                       |
|----------|---|
| PG 2     | TABLE OF CONTENTS                           |
| PG 3-4   | CHILLERS                                    |
| PG 5-7   | AHU STANDARD                                |
| PG 8-9   | SS STANDARD                                 |
| PG 10    | SS AAON V3CF                                |
| PG 11    | WSHP STANDARD/VERTICAL                      |
| PG 12    | FCU STANDARD                                |
| PG 13    | FCU - SMALL CEILING                         |
| PG 14    | SWP - Standalone Water Sourced Plenum Units |
| PG 15    | CUSTOM AHU GALLERY                          |
| PG 16-24 | ROOF TOP UNITS                              |
| PG 25-27 | TERMINAL UNITS                              |
| PG 28-30 | EXHAUST FAN LIBRARY                         |







Trane CGAM 80 and 120 are bundled together




























Copyright 2023. All Rights Reserved.

## AHU - Standard


A complete , modular AHU for all your needs The following images show all the default configurations we have created for your use.


The AHU-S also comes as an empty shell allowing you to add different fan configurations and types coils to fit most of your needs.





## AHU - Standard







DX with SCR Electric Heat

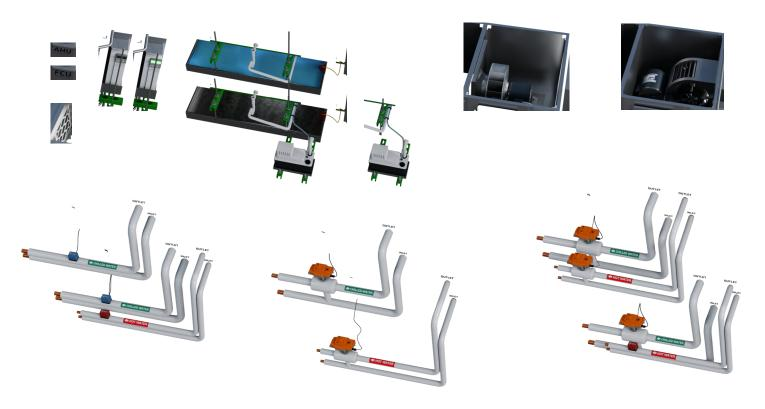
With Standard Blower



## AHU - Standard



## Misc Options



Copyright 2023. All Rights Reserved.



## SS - Standard

A complete, Split system solution. Heap pump with electric heat or DX. Includes both horizontal and vertical orientations. Can be used with or without condensing unit. 0-100% states included for all evaporator coil and electric heat states.







## SS - Standard





**DX** Operation





## SS - AAON V3 + CF



Line sets: Stage 1 + Stage 2 + Reheat




Reheat Line set 0-100%



## WSHP- Standard







Full Pan + Optional Cond. Pump

## WSHP- Vertical

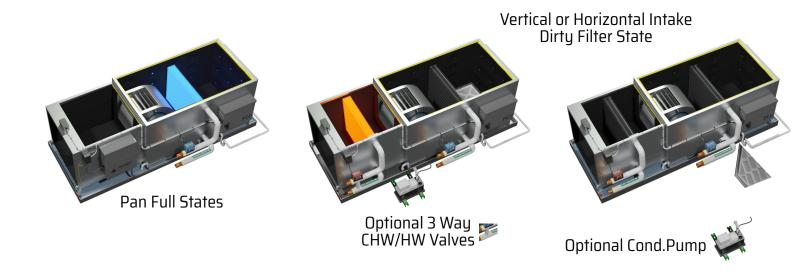








#### FCU-Standard





SCR Reheat. All heating or cooling options contain analog states



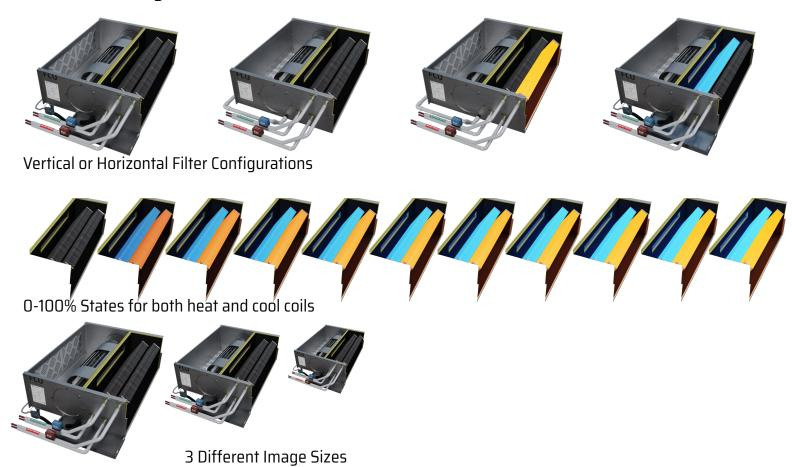
Up to 2 stage electric reheat.

FCU- Standard And FCU-Small Ceiling are bundled together

3 Different Image Sizes



## FCU- Small Ceiling





Mcquay SWP 4

Mcquay SWP 6

Standalone Water Sourced Plenum AHU

4 and 6 Compressor variants bundled together. Styled after the old microtech 1 and 2 systems.






















Copyright 2023. All Rights Reserved.



EXCEPTIONAL MASKING. ALLOWS EFFECTS TO SHOW THROUGH CLEARLY







ALL HEAT STAGES HAVE ANALOG STATES GAS HEAT SHOWN HERE



HIGH / LOW STAGES OF GAS HEAT SINGLE STAGE ELECTRIC











1 OR 2 STAGE DX COOLING












1 OR 2 STAGE HEAT PUMP CONFIGURATION COOL/HEAT.
















#### **ACTUAL RENDERED SIZE**







EXCEPTIONAL MASKING. ALLOWS EFFECTS TO SHOW THROUGH CLEARLY



ALL HEAT STAGES HAVE ANALOG STATES SINGLE STAGE SHOWN HERE








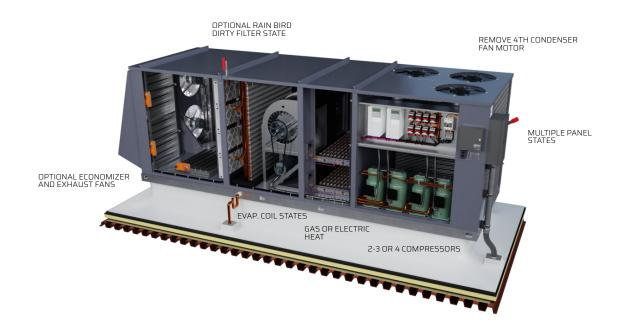
UP TO TWO STAGES OF GAS HEAT HIGH / LOW FOR EACH STAGE!














#### **ACTUAL RENDERED SIZE**








4 Compressors




**ACTUAL RENDERED SIZE** 

6 Compressors



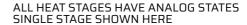
8 Compressors





EXCEPTIONAL MASKING. ALLOWS EFFECTS TO SHOW THROUGH CLEARLY



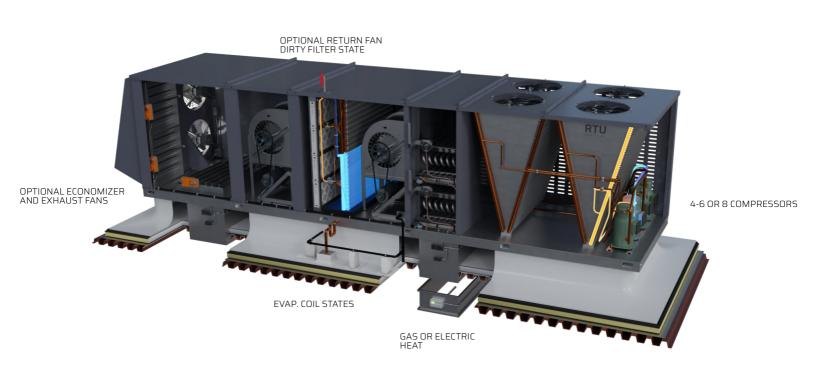









UP TO TWO STAGES OF GAS HEAT OR ELECTRIC HEAT. ANALOG STATES INLCLUDED






#### COOL ONLY CONFIGURATION

1 STAGE ELECTRIC REHEAT CONFIGURATION

CW OR CCW DAMPER STATES







1 & 2 STAGE ELECTRIC REHEAT STATES +ANALOG 1 & 2 STAGES OF SCR HEAT



HOT WATER REHEAT CONFIGURATION




EMERGENCY PAN WATER STATE CONDENSATE PUMP STATES



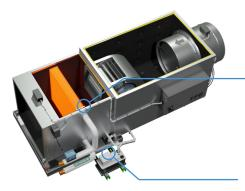
1 STAGE ELECTRIC HEAT CONFIGURATION

FAN ON & OFF STATES

CW OR CCW DAMPER STATES

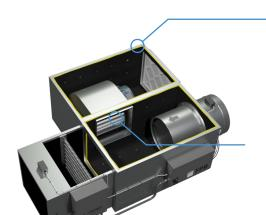


1& 2 STAGE ELECTRIC HEAT STATES + ANALOG 1& 2 STAGES OF SCR HEAT



HOT WATER REHEAT CONFIGURATION


EMERGENCY PAN WATER STATE CONDENSATE PUMP STATES



#### 1 STAGE ELECTRIC HEAT CONFIGURATION

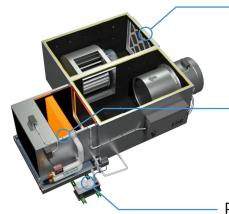
FAN ON & OFF STATES

CW OR CCW DAMPER STATES



1& 2 STAGE ELECTRIC HEAT STATES + ANALOG 1& 2 STAGES OF SCR HEAT







HOT WATER REHEAT CONFIGURATION


EMERGENCY PAN WATER STATE
CONDENSATE PUMP STATES



Copyright 2023. All Rights Reserved.











Isometric version with no roof deck allows fans to be stacked



